

2300W SERIES BLACK | WHITE

# PLATINUM SMART-HEAT™ ELECTRIC

Available in black and white, our Platinum Smart-Heat<sup>™</sup> Electric heater is specifically suited for low-clearance and design-focused spaces. This slim-line, stainless-steel unit spreads comfort evenly in its space, all while minimizing light emission and blending seamlessly into the background with our recess mounting solutions.

**3400W SERIES** BLACK | WHITE

BROMIC



## **SPECIFICATIONS**

Reference the specification guide below to help you select the correct solution for your needs.

MODEL NUMBER	2300W SERIES	3400W SERIES
PRODUCT CODES	BH0320003   BH0320007	BH0320005   BH0320008
FUEL TYPE	ELECTRIC	ELECTRIC
COLOR	BLACK   WHITE	BLACK   WHITE
HEAT AREA	65FT <sup>2</sup>	108FT <sup>2</sup>
RATED CURRENT **	230 - 240V/9.6A	230 - 240V/14.2A
MINIMUM FLOOR CLEARANCE	WALL 72"   CEILING 96"	WALL 72"   CEILING 96"

#### MOUNTING OPTIONS

CEILING MOUNT	$\checkmark$	$\checkmark$
CEILING RECESS KIT PRODUCT CODES	BH3130017	BH3130027
WALL MOUNT	$\checkmark$	$\checkmark$
RECESSED   FLUSH MOUNT	$\checkmark$	$\checkmark$
CEILING POLE MOUNT	$\checkmark$	$\checkmark$
CEILING POLE (2') PRODUCT CODE	BH3130023	BH3130023
CEILING POLE (4') PRODUCT CODE	BH3130024	BH3130024
FREESTANDING	-	-

#### CONTROL OPTIONS

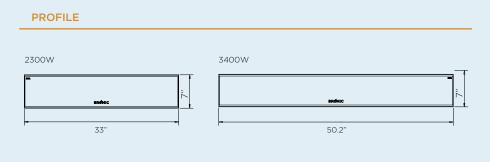
ON   OFF	$\checkmark$	$\checkmark$
ON   OFF PRODUCT CODE	BH3130010-1	BH3130010-1
DIMMER	$\checkmark$	$\checkmark$
DIMMER PRODUCT CODE	BH3130011-1	BH3130011-1
MASTER REMOTE *	$\checkmark$	$\checkmark$

\* Control up to six zones of heaters with unlimited heaters per zone from a single control. Works only with dimming controllers. Control operates within 100ft of heaters.

Measurements displayed within this document are minimum requirements for installation. Bromic takes no responsibility for incorrect or non-compliant installations. All measurement in this document are displayed in inches.

## DIMENSIONS

With a wide range of sizes available, find the ideal heater to suit your outdoor space.



#### **CEILING RECESS**

**CEILING RECESS FRAME 2300W** 

**CEILING RECESS FRAME 3400W** 

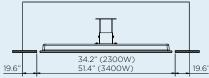


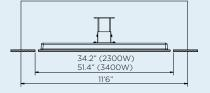
53"

MINIMUM CAVITY OPTION 1

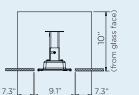
19.6"

9.1"












MINIMUM CAVITY OPTION 2

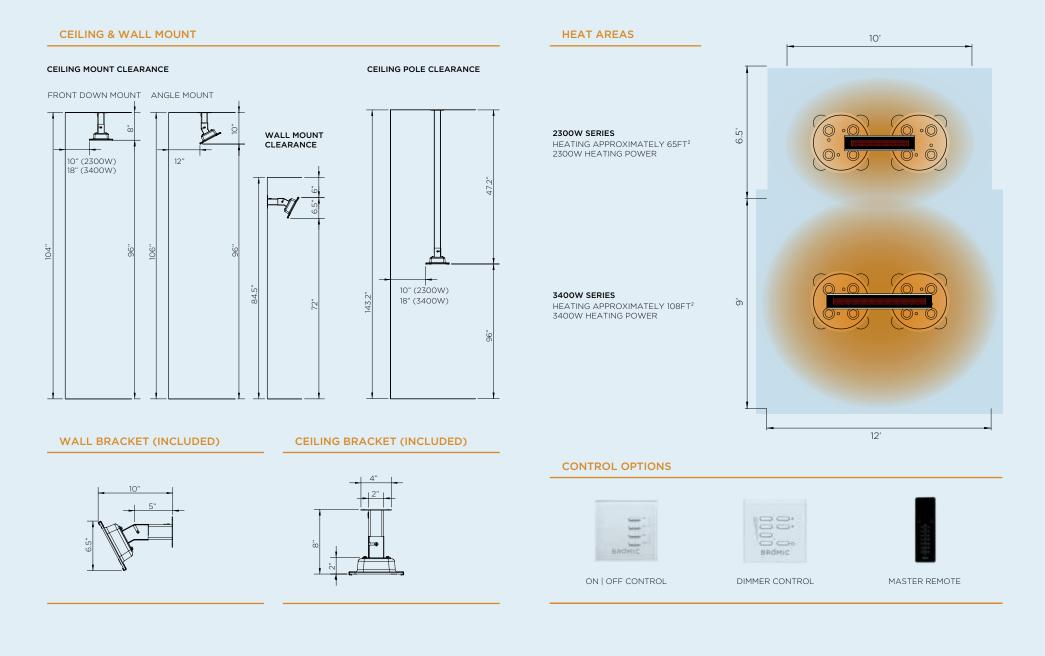


# MOUNT OPTIONS

With a wide array of mounting options, Bromic offers solutions to compliment any decor and provide functionality for ambiance and comfort.

## **HEATING REACH**

Creating ideal comfort levels, Bromic heaters offer a variety of heat distribution options to suit your outdoor heating needs.





### VERSATILE MOUNTING SOLUTION

Minimal vertical clearanc

#### HIGH PERFORMANCE CONSTRUCTION

304 stainless-steel & tinted ceramic screen

## BRÓMIC

CLEAN, COMPACT AND ELEGANT DESIGN

 $\bigcirc$ 

COMPATIBLE WITH SMART-WIRELESS TECHNOLOGY ADJUSTABLE MOUNTING BRACKETS Allows for directional heat distribution

## BROMIC.COM/HEAT

ASIA PACIFIC | NORTH AMERICA | EUROPE

Bromic pursues a policy of continuing improvement in design and performance of its products. The right is therefore reserved to vary specifications without notice.